

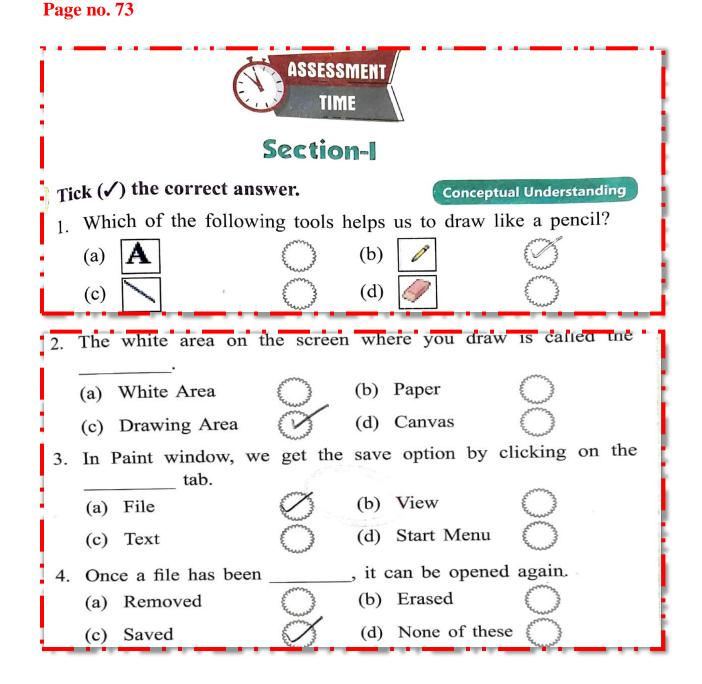
COMPUTER SAMPLE


Ch- 6 WORKING WITH MS-PAINT

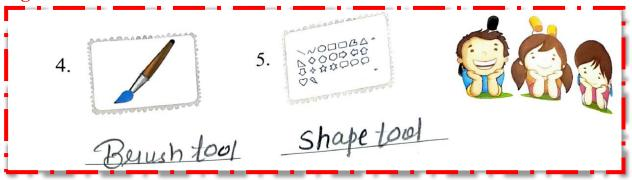


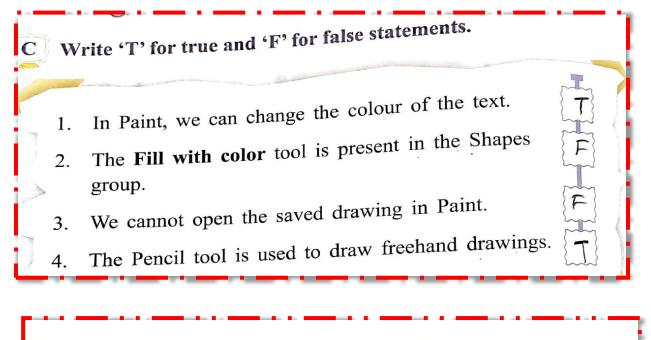


SECTION -I











1 When do we use eraser in MS-Paint?

Ans The eraser tool is used to erase the unwanted parts of an image

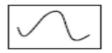
2 Which Paint tool is used to make freehand drawing?

Ans. We can use pencil tool to make freehand drawing.

- ³ Write the uses of following Paint tools:
 - a) Text:- The text tool is used to add text in the drawings.
 - b) Fill With Color:- The fill with color tool is used to fill the colour into the shapes and drawings.
 - c) Line:- The line Tool is use to draw line and curves.

CBE BASED WORKSHEET

Question: Which tool is this?



- a) curve
- b) oval
- c) Polygon

Answer: curve

Question: Paint window is divided into part

- a) two
- b) three
- c) One

Answer: two

Question: It is used to enter text in the picture.

- a) Text box
- b) Pencil
- c) Brush

Answer: Text box

Question: Which tool with you use to fill the shape with colour.

- a) Fill with colour
- b) Pencil
- c) Airbrush

Answer: Fill with colour

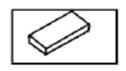
Question: To zoom a picture.

- a) Magnifier
- b) Free-form
- c) Brush

Answer: Magnifier

Question: It is used to erase any part of a picture.

a)



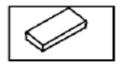
b)



c)

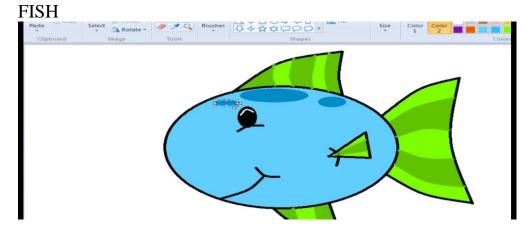


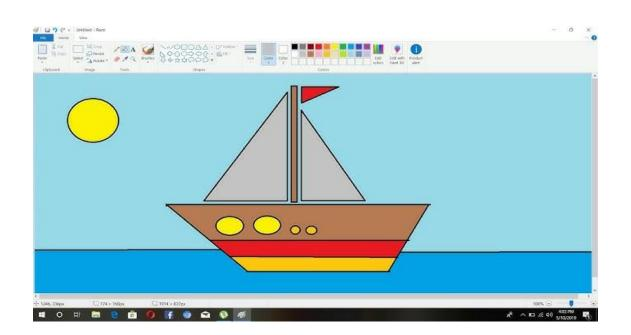
Answer:



Tick the	correct tool to draw and col	our the following.
1		<mark>Curve</mark> / Rectangle
2		Triangle / <mark>Line</mark>
3		<mark>Triangle</mark> / Oval
4		Fill with Color / Eraser
5		<mark>Oval</mark> / Pencil











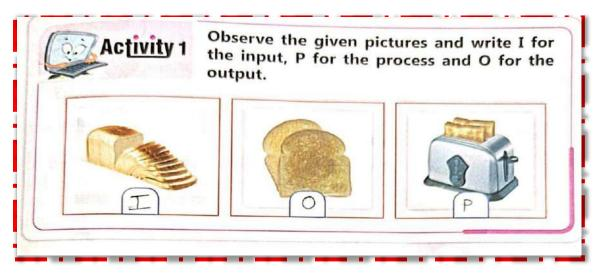
COMPUTER SAMPLE

Class : 2 Sept – Oct 2024 Ch- 4 The Computer System




Delhi Public School, Gandhinagar Class- II Ch 4 THE COMPUTER SYSTEM

Page No. 35 Activity 1



Page No. 38


Activity 2

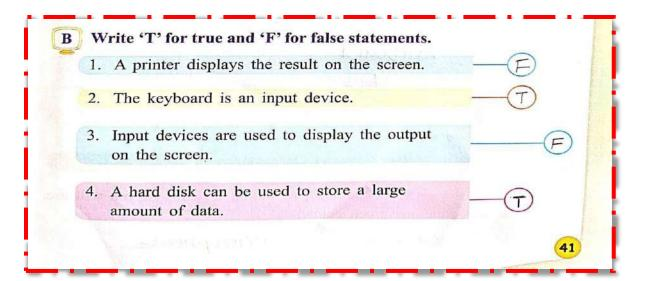


<u>SECTION –I</u>

Page no. 40

		Sect	ion-l		
) ті	ck (1) the corre	ect answer.		Conceptual	Underst
1.	The result of p device.	rocessed data	is displa	nyed on an Oul	put
	(a) Input	0	(b)	Processing	C
	(c) Output	Ø	(d)	Keyboard	\sim
2.	CPU is the	Brain	_ of a c	omputer.	
	(a) Input	\bigcirc	(b)	Brain	C
	(c) Output	Fronz	(d)	Storage	server a

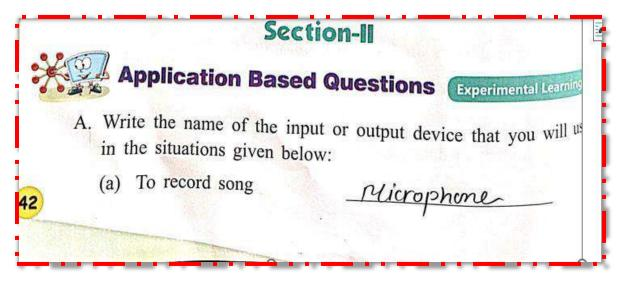




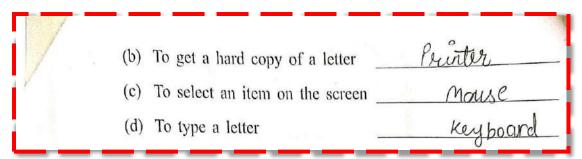
C Fill in the blanks usi	ng the given clu	es.	luci
Printer Speakers	s CPU	Hard disk	Input
1. <u>Input</u> 2. <u>Haud disk</u> i store a large amou	is a storage devi int of data.	to give input. ce used to take the print	oute
	_ can be used to s called the brain alp us to listen t	in of a compute	er.

Page no. 42

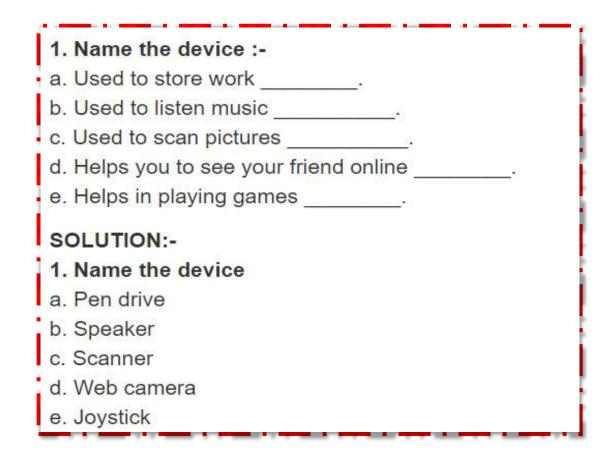
D Answer the following questions:	
1. Name any two output devices.	that a here Hay in
Monitor	and the second s
Peunter	0
2. Name any two input devices.	
Keyboard Mouse	on a second of the second
Mouse	



Page no. 43



CBE BASED QUESTION

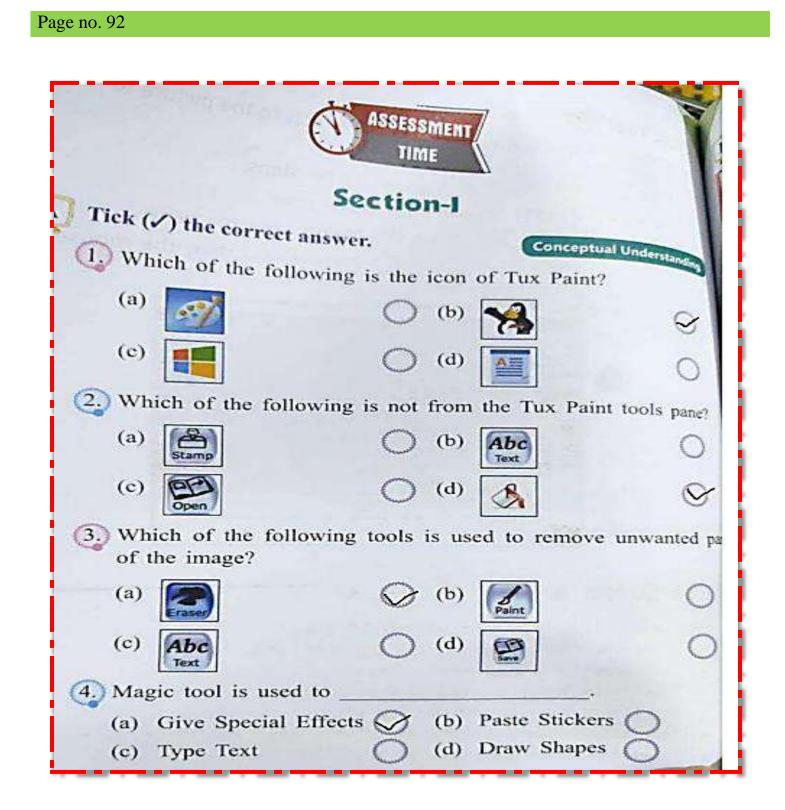


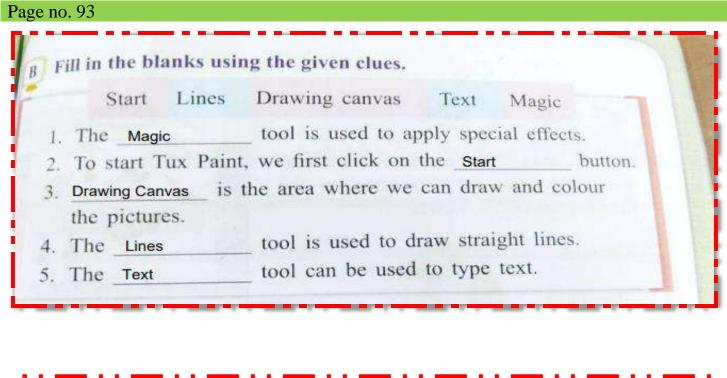
3. Missing letters:a. K _Y B __A _D
b. M_U _ E
c. S P __A _E R
d. T __L E __ I S _O N
e. H __ M _N

SOLUTION:-

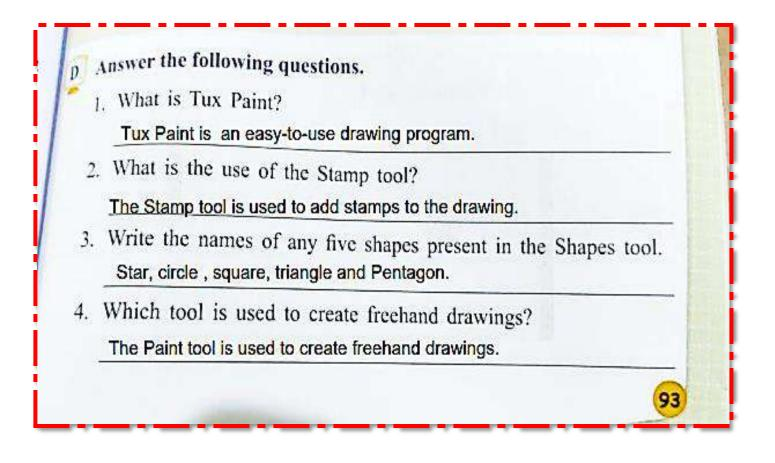
3. Missing letters a. KEYBOARD b. MOUSE c. SPEAKER d. TELEVISION e. HUMAN

Delhi Public School, Gandhinagar Class- II Computer Sample Notebook L.8 More on Tux Paint



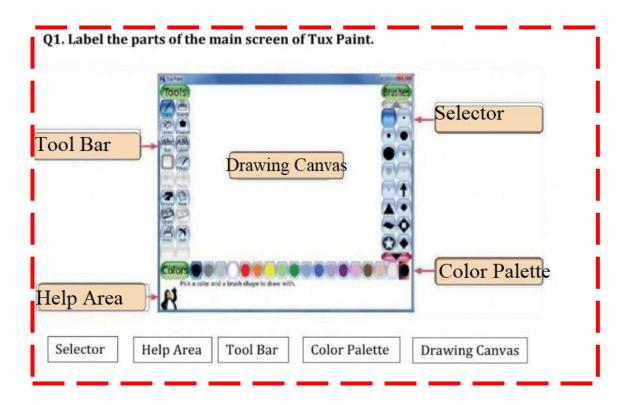


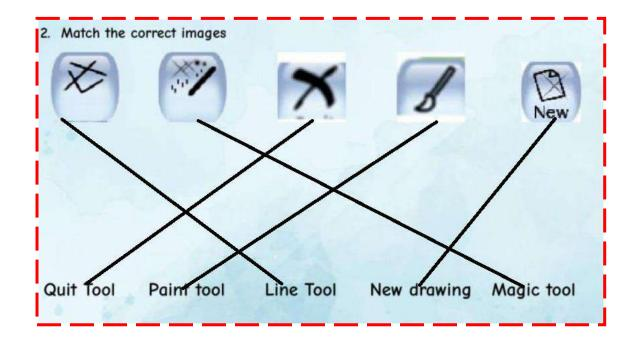
1. Tux Paint is the word processing program.	F
2. Magic tool is used to fill colour in the shapes drawn.	F
3. Text tool is used to type text.	T
4. The Label tool is used to add pictures.	F
5. Many shapes can be drawn with the Shapes tool.	T



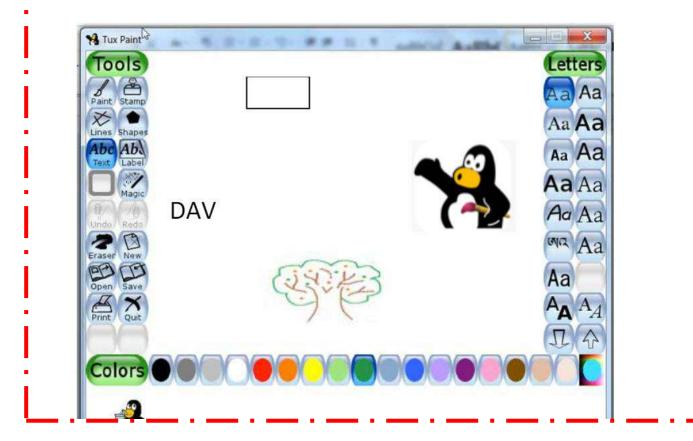
CBE WORKSHEET

A

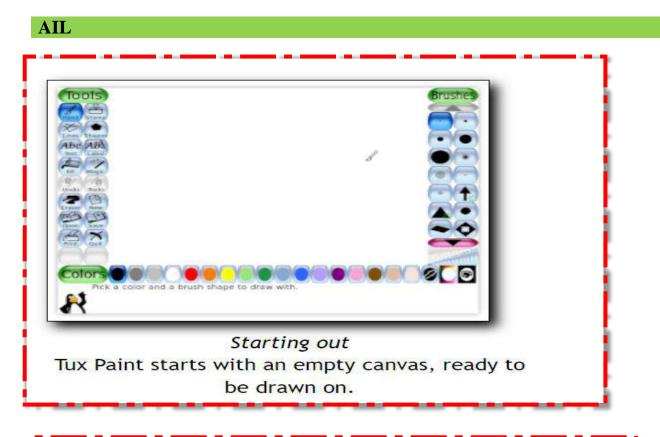





IDENTIFY THE TOOLS USED FOR DRAWING THE FOLLOWING IMAGES

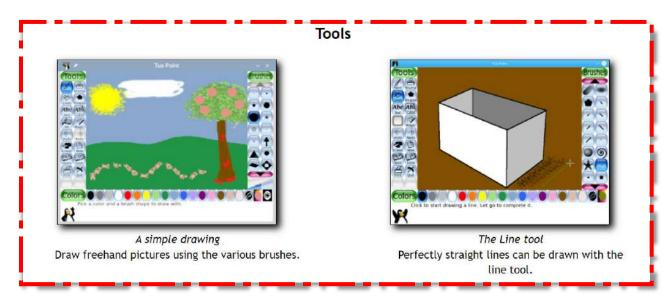


Ans Stamp tool Paint tool Shape tool Text tool






Using different tools in Tux Paint. Freehand drawing and line Tool



Shape Tool and Fill Tool





Fill areas of the picture with solid colors or gradients.

Stamp tool and Rubber stamp



	Delhi Public School, Gandhinagar Half Yearly Examination (2024-25)				
Class II	Computer Science	Date: .09.24			
Time:	Sample paper	M. Marks:			
Name:	Sec:	Roll No:			

General Instructions:

(i) There are 3 sections in this paper.

(ii) All the questions are compulsory.

(iii) Answer the questions as per given instructions.

Section - AQ-ITick the correct option (Multiple Choice Questions).

1. The ______ button is used to close the open window of a computer.








(a) close

(b) Power

(c) Main Switch

2. Identify the control buttons from the given pictures.



3. Identify the place where a computer is used.

(a) Swimming pool (b) Hospitals (c) None of these

4. Identify the tool used to give special effects to your drawing in Tux Paint.







(a) Eraser Tool	(b) Paint Tool	(c) Magic Tool
	Section-B	

Q-II State whether the following statements are True (T) or False (F). 1. A computer never gets bored. ______ 2. A minimize button is used to bring the window to normal size. ______ 3. In a shops, computers are used to do online shopping. _______ 4. Tux paint is used for drawing and coloring. _______

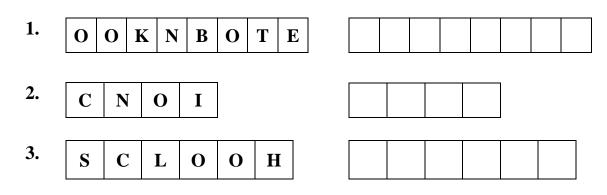
Q-III Match the following.

	Column A		Column B
1.	I have feelings	A.	Railways
2.	Small pictures that represent file and folder.	B.	Eraser Tool
3.	Place where computers are used to book tickets.	C.	Human
4.	Tool used to erase a drawing	D.	Icons
1.	2 3	4	

Q-IV

Ans.

Rearrange the jumbled words.



4. S P H E S A

Q-V	Word G	rid						
	[]	FABLE 7	r, CL	OSE,	MAI	LL,	MAGIO	2]
	Т	Α	В	L	Ε	Т	0	R
	Α	С	L	0	S	Ε	Р	X
	В	Μ	S	V	Q	Ε	S	W
	D	L	K	U	R	Α	Α	Q
	K	J	Т	н	D	V	S	L
	Μ	Α	L	L	D	С	E	Р
	Н	В	Р	Ι	Р	X	C	R
	G	Ν	М	Α	G	Ι	С	Q

Section-C

Q-VI Answer the following.

1. Write a feature of a computer in which it is better than a computer.

Ans. A computer does not get _____.

- 2. Which is the longest horizontal bar seen at the bottom of the windows desktop?
- Ans. The ______ is the longest horizontal bar seen at the bottom of the Windows desktop.

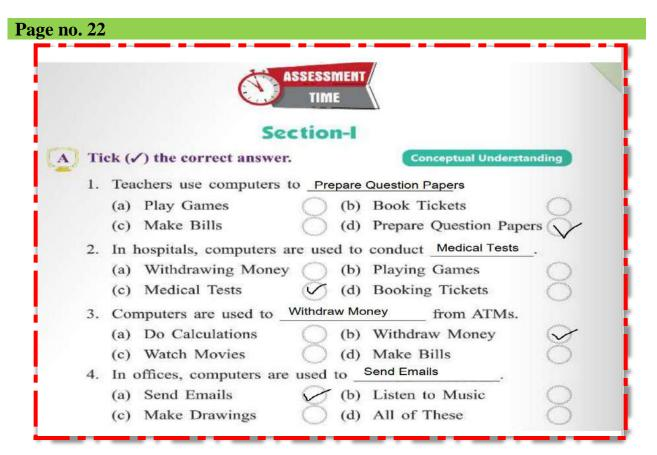
- **3.** Name any type of computer.
- Ans. ______ is a type of computer.
 - 4. What is the use of a magic tool in Tux Paint?
- Ans. The magic tool is used to add ______ to the drawing.

Delhi Public School, Gandhinagar Class- II Computer Sample Notebook L.2 Use of computers JULY MONTH

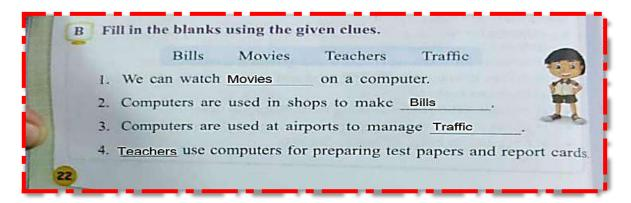
Page no. 21. Activity 1.

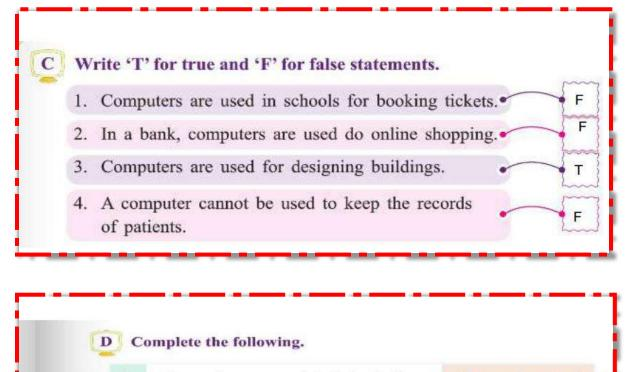
Rearrange the letters to find the names of places where computers are used.



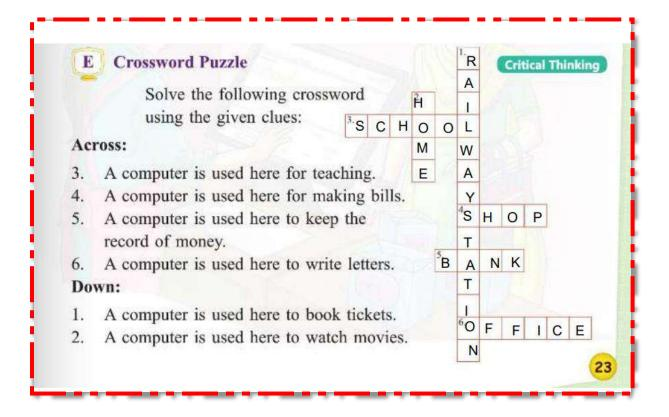


Page no.22





- 1. Computers are used in Schools for
- 2. Computers are used in hospitals for
- 3. Computers are used in malls for
- 4. Computers are used in offices for
- 5. Computers are used at airport for
- Prepare Question Paper
- Medical Test
- Bills
- Send Mails
- Book Tickets



CBE WORKSHEET

A Tick the correct options

- In railway stations, how are computers useful?
 a) For booking tickets
 b)Preparing result
- 2. How are computers useful in banks?a) For creating animation b)To maintain customers bank account

a)

3. In which figure is Arjun listening to music using the computer?



a)



4. What is the person in the given figure doing?



- a) Withdraw money from ATM b) Watching movies
- 5. Where is computer not used from the following?a) Listening to musicb) Cooking food
- 6. What is the use of computer in office?a) Typing documentsb) Watching Movie

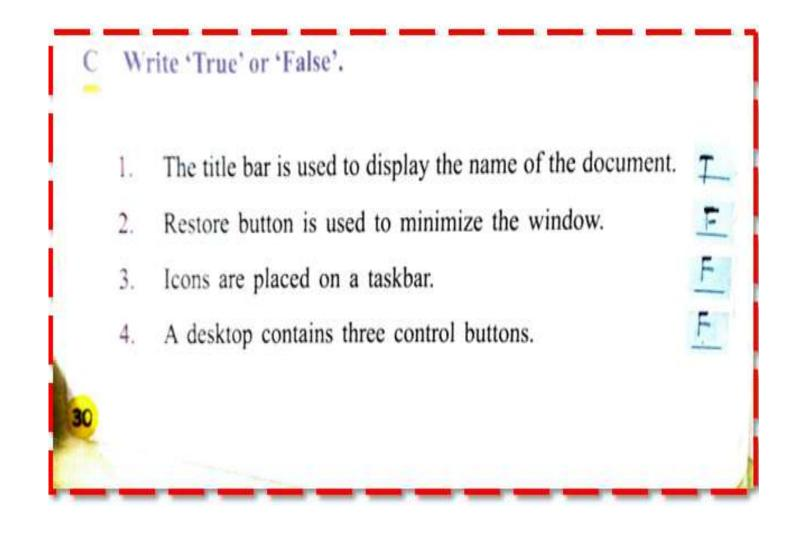
Delhi Public School, Gandhinagar Class- II Month: June ' 2024-25 Computer Sample Notebook L.3 Operating System.

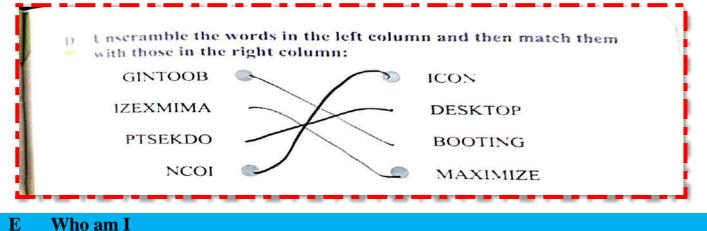
Page No. 29

	Section-I	
$\sum_{i=1}^{N} \frac{\text{Tick}(\checkmark) \text{ the correct an}}{1. \text{ The Paint option is}}$	present in the windows Acces	erstanding さらっかにふ
	ssories 🕢 (b) Start	$\langle \gamma \rangle$
(c) Windows	(d) None of these	
2. Which of the follow	wing is the main screen?	"Thursdo
(a) Title Bar	(b) Program	\bigcirc
(c) Desktop	(d) None	Õ
		2 9

з.	Which of the following to its normal size?	button	is us	ed to bring back	the wine,
	(a) Maximize	\bigcirc	(b)	Minimize	-
	(c) Restore	$\langle \boldsymbol{\boldsymbol{\boldsymbol{\boldsymbol{\boldsymbol{\boldsymbol{\boldsymbol{\boldsymbol{\boldsymbol{\boldsymbol{\boldsymbol{\boldsymbol{\boldsymbol{\boldsymbol{\boldsymbol{\boldsymbol{\boldsymbol{\boldsymbol{$	(d)	None	Ó
4.	The Shut down option i	s preser	nt in	the	-theory of the second s
	(a) Start	and the second s		Power	S
	(c) Desktop	(and	(d)	None	\square

Page No. 30
 B Fill in the blanks using the given clues. Hints: lcons Desktop Control Minimize A desktop contains icons, taskbar, and the start menu. The control buttons are used to change the size of the window and close the window. The minimize button is used to hide the window. 4. Irons are small pictures that represent applications.





Who am I

Title Bar 1.

- It displays the name of the document. Ans.
 - 2. Icon
- Small pictures that represent an application, a file or a folder. Ans.
 - 3. Restore
- It is used to minimize the window. Ans.
 - 4. Task bar
- The longest horizontal bar seen at the bottom of the Windows desktop. Ans.

CBE WORKSHEET

Fill in the blanks.

- A sequence of actions performed by a computer are called booting 1.
- 2. A <u>titlebar</u> is the topmost bar of a program window.
- The restore button is used to bring back the window to its normal size. 3.
- A desktop contains icons and Start button.

Match the following Windows Control Buttons with its functions.

Sr.No	Column A	Sr.No	Column B	Ans
1	Minimize button	A	It increases the size of the window and covers the entire desktop	2
2	Maximize Button	В	It brings back the window to its normal size.	3
3	Restore Button	С	It is used to close the window.	4
4	Close Button	D	It is used to hide the windows	1

Label the following picture to turn on the computer by placing the correct steps with the help of the given clue box at the bottom.



Label the following picture to turn on the computer by placing the correct steps with the help of the given clue box at the bottom.

Optimizer Optimizer <t< th=""><th>nde mangement mangement gene and angement mang</th><th>Image: Contract of the second of the seco</th><th></th><th>sia menter angenatione angenat</th></t<>	nde mangement mangement gene and angement mang	Image: Contract of the second of the seco		sia menter angenatione angenat
Step 3 Step 4	Step 5	Step 3 Switch off the monitor power button	Step 4 Switch off the UPS	Step 5 Switch off the main power
Switch off the UPS Click on shut down button	Switch off the monitor power button	Switch off the UPS	Click on shut down button	Switch off the monitor power button
Click on start button Switch off the main power		Click on start button	Switch off the main power	

Delhi Public School, Gandhinagar Class- II Ch-1 Know Your Computer

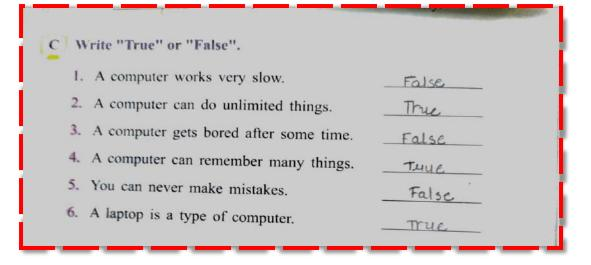
	Activity 1	Answer the following questions:
2. Write any two features of a human in which he is better than	A REAL PROPERTY OF A REAL PROPER	
Humans have feelings. their are decisions on	2. Write any two fe computer.	

Page No. 13

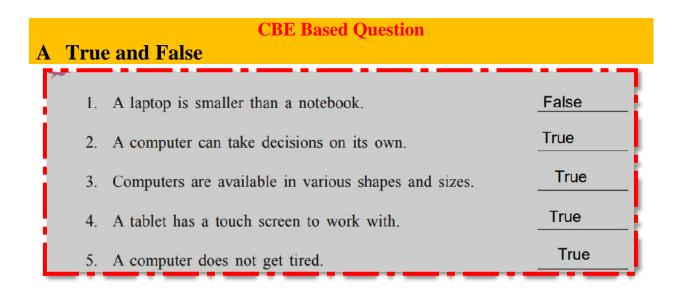
	SSESSMENT TIME	
See	ction-I	
Tick (✓) the correct answer.	Conceptual Unders	standing
A computer cannot work		
(a) Perform Calculations	s () (b) Save Information	1771
(c) Without Electricity	(d) Work Very Fast	0
2. The	computer is kept on a desk.	
(a) Laptop	(b) Desktop	~
(c) Notebook	(d) Tablet	Õ.
3. A computer can store a	lot of	
(a) Information	(b) Money	C
(c) Feelings	(d) None of these	\bigcirc
4. Which of the following	is not a feature of a computer?	2
(a) Work Very Fast	(b) Do Not Make Mis	take 🔿
(c) Store Information	(d) Gets Tired	\sim
		13
		Canal Cana

Daga	NIA	1/
rage	INO.	14

	Desktop Tired Laptop Machine
1.	A computer is an electronic Machine
2.	A computer never getsred
3.	A <u>kaptop</u> is a computer that runs on a $\sqrt{2}$
2. 3.	battery and can be carried around easily.
4.	A Deshtap is a computer that runs on electricity.



From the following features, write H for the ones that belong to a D human and C for the one belong to a computer. C. Have feelings Very Fast 1-1 H Gets tired Can take decisions H Never makes mistakes (c)C Never gets bored 14



B Who Am I?

1. I am kept on a desktop.	Desktop
2. I am smaller than a laptop.	Tablet
3. I run on battery and have touch screen.	Tablet
4. I am thin and light in weight.	Laptop